

PROGRESS DRAWING

This presentation is not intended to be used for contract pricing or fabrication purposes. All content is subject to change DISCARD ALL PRESENTATIONS THAT WERE MADE ON THIS ITEM PRIOR TO THE DATE BELOW:

01/9/2023

The drawings included in presentations may not be scaled.
The numerical dimensions represent correct measurements.
All dimensions are given from finished floor and finished wall unless otherwise noted.
All design ideas, drawings and plans represented here are owned by the property of
WESTHAVEN CONSTRUCTION SERVICES.

PROJECT

3507 **CONTINUUM SOUTH**

PAGE NAME

Page 2

DESIGN BY

J. ALONSO

DRAWING BY

A. QUINTERO

CREATED

04/ 26/ 2022

MODIFIED

01/9/2023

CLIENT

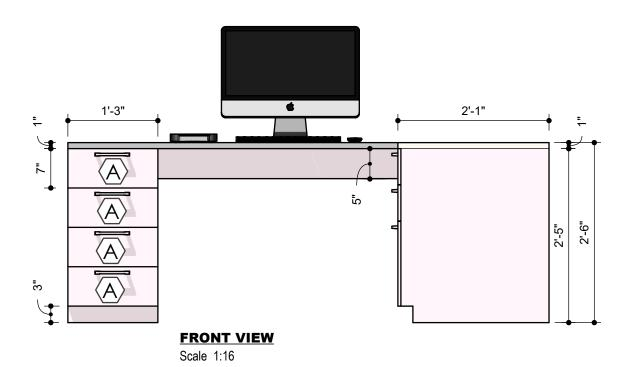
JOHN NELSON

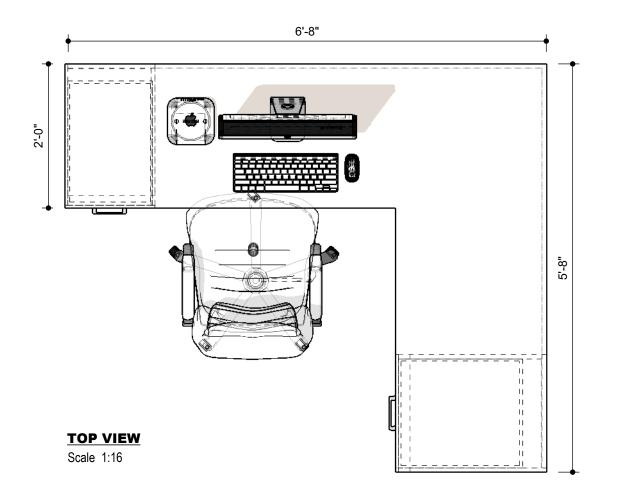
ADDRESS

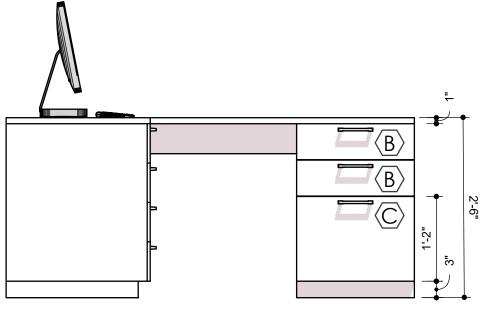
0000

Fl, 33000









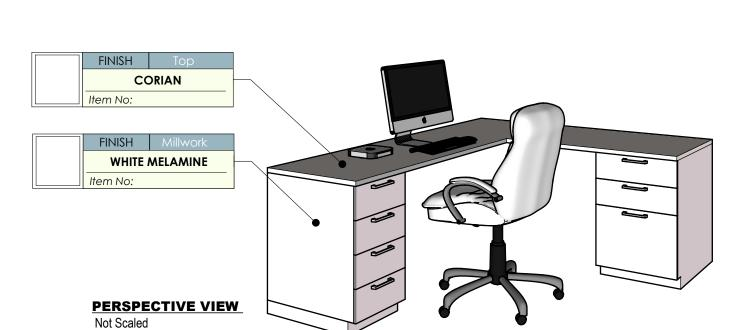
SIDE VIEW

Scale 1:16

(A) 1'X 7" DRAWER

(B) 2'- 1" X 6" DRAWER

(C) 2'- 1" X 1'-2" DRAWER



PROGRESS DRAWING

ALL MEASUREMENTS MUST BE **VERIFIED IN FIELD**

This drawing is not intended to be used for contract pricing or fabrication purposes.
All content is subject to change

DISCARD ALL DRAWINGS THAT WERE MADE ON THIS ITEM PRIOR TO THE DATE BELOW:

01/9/2023

NOTES

Drawings may not be scaled.
The numerical dimensions represent correct measurements.
All dimensions are given from finished floor and finished wall unless otherwise

All design ideas, drawings and plans represented here are owned by the property of WESTHAVEN CONSTRUCTION

SERVICES.
All rights reserved.
Above suggested electrical and plumbing locations, must be verified in field.