

FRONT VIEW

Scale 1:16

This plan presents preliminary proposals for materials, measurements, and design. Please note that these proposals are subject to possible changes.

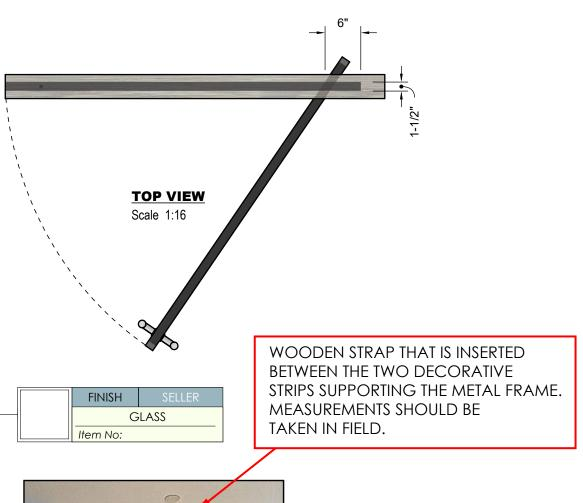
Materials: Proposed materials are subject to evaluation and final selection.


Measurements: Indicated measurements are approximate and may be adjusted during the design and construction process.

Design: The presented design is an initial proposal and may undergo modifications.

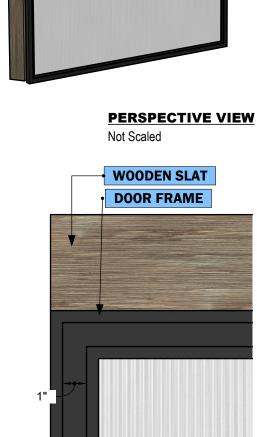
Approvals and revisions: Any changes to materials, measurements, or design require appropriate approval.

This plan does not represent the final version of the project, and adjustments will be made to ensure quality and goal fulfillment.





STARTED: 05/7/2024 COMPLETED: 06/13/2024 **REVISIONS** Swing direction 06/13/2024 Change and handles



901-02

NOTE

ALL MEASUREMENTS MUST BE **VERIFIED IN FIELD**

DISCARD ALL DRAWINGS THAT WERE MADE ON THIS ITEM PRIOR TO THE DATE BELOW:

This drawing is not intended to be used for contract pricing or fabrication



Drawings may not be scaled. The numerical dimensions represent correct measurements. (If not indicated, the precision of the dimensions by default is to 1")

DETAIL A

Scale 1:00

All design ideas, drawings and plans represented here are owned by the property of WESTHAVEN CONSTRUCTION SERVICES, INC. All rights reserved. Above suggested electrical and plumbing locations, must be verified in field.

8254 South River Dr Medley, FI 33166 Ph. 305 556 1416 www.westhavencn.com

PROGRESS DRAWING



CONTACT DESIGN TEAM

BASE VERSION

CONTINUOM SOUTH

SUBJECT TO REVISIONS

DESIGN CONCEPT

06/13/2024

purposes.
All content is subject to change

MAIN DOOR